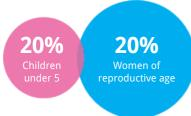
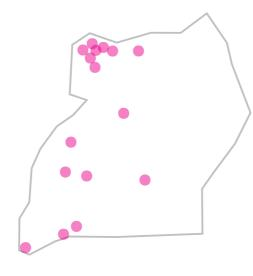
Country report UGANDA 2018

Population

1,131,545

refugees





Origin of refugees SOUTH SUDAN DEMOCRATIC REPUBLIC OF THE CONG **BURUNDI SOMALIA Sites** BIDIBIDI IMVEPI ADJUMANI **ORUCHINGA** NAKIVALE KYANGWALI KIRYANDONGO KYAKA II RHINO CAMP **RWAMWANIA NYAKABANDE** LOBULE LAMWO **PALORINYA** IKAFE KAMPALA

Key Indicators Public Health

CRUDE MORTALITY RATE

0.03 - 0.32 DEATHS/1,000/MONTH

30.0 %

Malaria

38.7 %

Other

(confirme



U5 MORTALITY RATE

0.0 - 0.7 DEATHS/1,000/MONTH



HEALTH UTILISATION RATE

0.8 - 2.6
NEW VISITS/PERSON/YEAR



COVERAGE OF LLITN

0.1 - 0.9 PERSONS/LLITN



Primary health care consultations by disease

17.3 %

79%

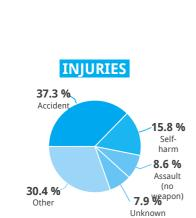
LRTI

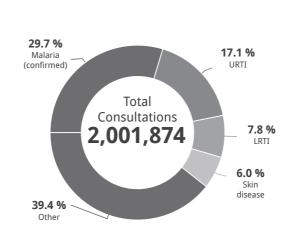
6.1 %

Skin

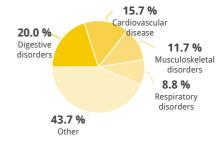
disease

COMMUNICABLE DISEASES





NON-COMMUNICABLE DISEASES

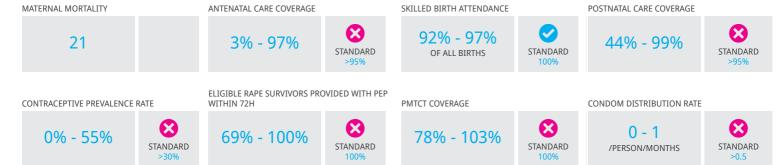




Key Indicators Public Health

PUBLIC HEALTH	INDICATOR		Does the operation have an outbreak response plan?	Yes	
Are all essential medicines internationally procured	Yes	②	Number of Outbreaks reported	3	
Does the operation use standard clinical protocols for diabetes?	Yes	②	MENTAL HEALTH	INDICATO	OR
Is the referral system governed by SOPs?	Yes	②	Are mental health activities implemented as part of the public health programming in 2018?	Yes	②
Is integrated management of childhood illness (IMCI) implemented?	Yes	⊘	Do refugees have access to health staff trained in MHPSS with mhGAP Intervention Guide or similar	Yes	②
Does the operation use standard clinical protocols	Yes		tools?		
for Hypertension?			Are community outreach workers or psychosocial workers available to provide psychosocial support services and follow-up for people with mental disorders?	Yes	②
			Has the operation adopted mental health intervention guide?	Yes	②
			Has there been a training for doctors, clinical officers and nurses in MHPSS with mhGAP Intervention Guide?	Yes	②

Key Indicators Reproductive Health and HIV



REPRODUCTIVE HEALTH	INDICATOR		HIV	INDICATOR	
Do refugee women have equal access to cervical cancer screening as host community?	Yes	②	Advocacy for legislation protecting the rights of HIV positive PoCs?	Yes	②
Do girls aged < 16 have access to HPV vaccination?	Yes	②	Equal access to EMTCT services as host nationals ensured?	Yes	⊘
Do you have standard STIs case management protocols in place?	Yes	②	Are there existing ART services for the host nationals?	Yes	⊘
Did you have an obstetric fistula detection and referral programme?	Yes	②	Equal access to ART services as host nationals ensured?	Yes	②
Do refugees have equal access to HIV testing & counselling as host nationals?	Yes	②	Is there mandatory HIV testing for refugees?	No	②

Nutrition

GLOBAL ACUTE MALNUTRITION SEVERE ACUTE MALNUTRITION		STUNTING		ANAEMIA		
NC STANDARD <10%	NC	STANDARD <2%	NC	STANDARD <20%	CHILDREN NC WOMEN NC	STANDARD <20%

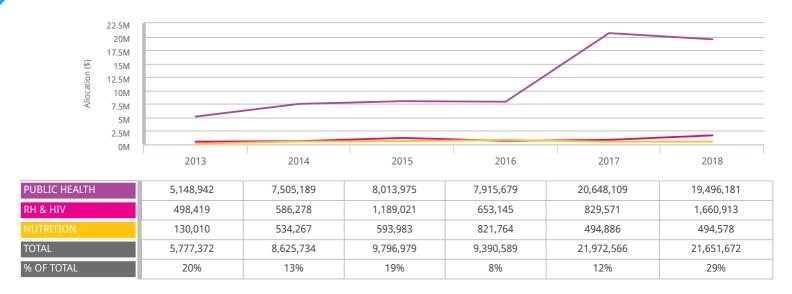
NUTRITION INDICATOR

Did you have an emergency in your operation last year?



Yes

Country allocations for Public Health, RH, HIV and Nutrition



Country Allocations and Key Indicators for WASH

WATER	812,400	3,892,838	2,944,473	4,285,212	43,063,661	14,477,658
SANITATION	1,114,730	1,465,583	2,049,519	7,609,371	5,332,352	3,400,477
TOTAL	1,927,130	5,358,421	4,993,991	11,894,584	48,396,013	17,878,135
% OF TOTAL	7%	8%	10%	11%	27%	24%

AVERAGE LITERS/ PERSON/ DAY

14 - 23



PERSONS PER COMMUNAL TOILETS/LATRINES

3.7 - 51.3



WATER, SANITATION AND HYGIENE

Do monthly, formal WASH coordination meetings take place between UNHCR, MoH and partners?

INDICATOR





Partners















